



# **Customer Success Story**

# **InSinkErator**® Racine, Wisconsin





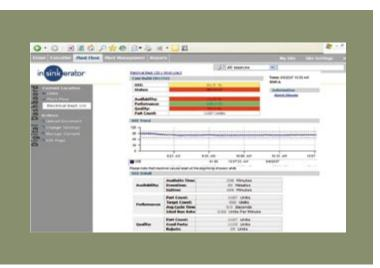
and business visualization, InSinkErator chose the BizViz Suite, including PortalWorX<sup>TM</sup>, ReportWorX<sup>TM</sup> and BridgeWorX<sup>TM</sup>.

### **Project Summary**

As part of their continuous improvement efforts, InSinkErator was looking for a way to increase their productivity and efficiency. InSinkErator decided to improve efficiency within their existing buildings. InSinkErator identified the need to provide management with visualization of manufacturing problem areas.

By closely monitoring and analyzing overall equipment effectiveness (OEE) and Key Performance Indicators (KPI), InSinkErator could implement improvements to its production processes. InSinkErator, with the help of ICONICS, formulated a digital dashboard to achieve operational excellence within their production facilities.

From supervisors on the plant floor to the VP of Operations, the InSinkErator ICONICS-powered Web-enabled dashboard caters to a diverse range of technical backgrounds. In an accessible portal, users find interactive features such as a stock-ticker, weather reports and real estate news. Easy-to-use buttons provide access to help documents including a manager's guide to OEE, a glossary of terms and a user's manual.



The InSinkErator Business Score Card Concept

#### **About InSinkErator**

InSinkErator, a division of Emerson Electric Co., is the world's largest manufacturer of food waste disposers and instant hot water dispensers. The InSinkErator Evolution Series® disposers showcase new technologies including an improved grinding ability and up to 60% noise reduction. Technological advancements also abound on the InSinkErator plant floor in Racine, Wisconsin, where ICONICS solutions have been implemented to improve productivity.

## **ICONICS Software Deployed**

InSinkErator selected ICONICS GENESIS32<sup>TM</sup> OPC Web-enabled HMI/SCADA suite including GraphWorX<sup>TM</sup>32, TrendWorX<sup>TM</sup>, AlarmWorX<sup>TM</sup>32 and DataWorX<sup>TM</sup>32. For manufacturing intelligence

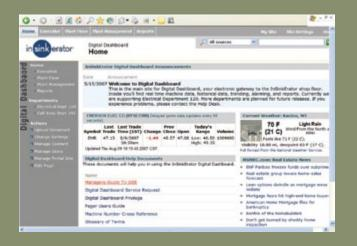
Racine, Wisconsin **InSinkErator**®

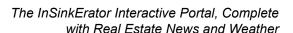
#### **Benefits of the System**

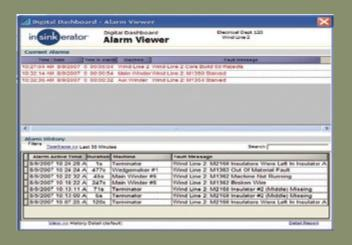
The ICONICS GENESIS32 Software System helps InSinkErator efficiently gather and visualize production data. Users can drill down to machine views and gather details on OEE, including availability, performance and quality metrics. The InSinkErator alarm viewer features easy access to current and historical alarms, worst performer views and adjustable time frames. With email and alerts for critical alarms, InSinkErator can react in real time to reduce downtime. Users are able to use reports flexibly, as they tweak and filter data to their specifications in the familiar format of Microsoft Excel.

Measuring and analyzing manufacturing methods with ICONICS solutions, InSinkErator can implement improvements to increase productivity. With plans to add 71 machines to the ICONICS system in the future, InSinkErator will experience an even wider view of their operations, and remain on the cutting edge of the food & waste disposal market.

Visit InSinkErator at www.insinkerator.com.







The InSinkErator Alarm Viewer

#### **Conclusion**

Using a Six Sigma DMAIC process, InSinkErator defined its problem of capacity strain and identified its need for improving productivity. Using an ICONICS digital dashboard, InSinkErator was able to measure productivity and reveal process problems. Data was then analyzed by teams, who identified exactly what changes needed to be made. Finally, InSinkErator looked back to their ICONICS digital dashboard to verify that these improvements had been realized.

#### **Case Study Details**

Some statistics and details on the InSinkErator solution from ICONICS:

- A Matrikon OPC server provides connectivity
- 20 graphical displays
- 91 pieces of manufacturing equipment
- InSinkErator uses a unique business score card concept for assessing machine performance
- Red, yellow and green colors indicate the users a quick visual method of analysis

status of machine performance, offering

©2012 ICONICS, Inc. All rights reserved. Specifications are subject to change without notice. All rights reserved. Specifications are subject to change without notice. AnalytiX and its respective components are registered trademarks of ICONICS, Inc. GENESIS64, Hyper Historian, AnalytiX, GENESIS32, Pocket GENESIS, BizViz and their respective modules, OPC-To-The-Core, and Visualize Your Enterprise are trademarks of ICONICS Inc. Other product and company names mentioned herein may be trademarks of their respective owners.